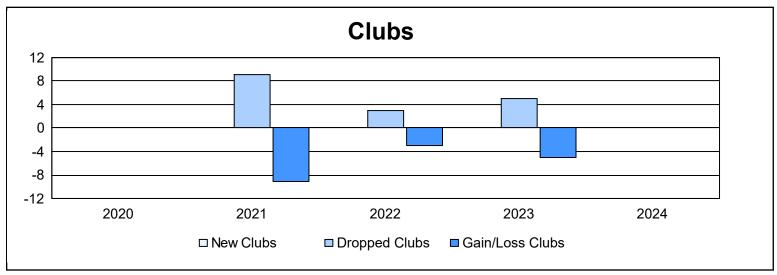
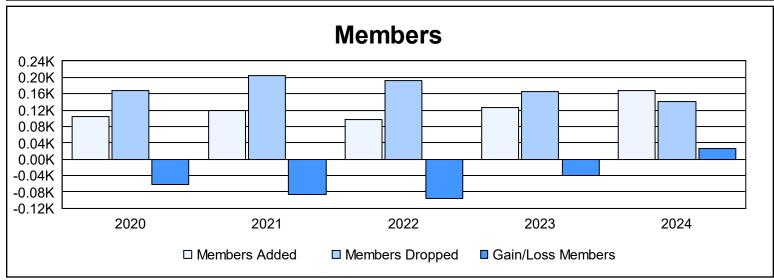
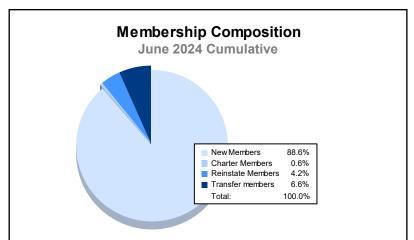
District 24 C

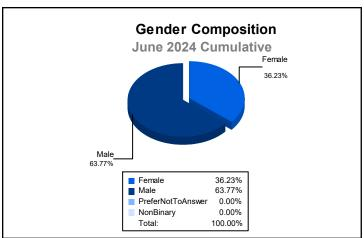
As of June 2024 Cumulative

Year	New Clubs	Dropped Clubs	Gain/ Loss Clubs	New Members	Charter Members	Reinstate Members	Transfer Members	Total Member Added	Total Members Dropped	Gain/ Loss Members
2019-2020	0	0	0	98	1	4	1	104	167	-63
2020-2021	0	9	-9	90	1	4	23	118	205	-87
2021-2022	0	3	-3	84	0	7	6	97	192	-95
2022-2023	0	5	-5	111	0	3	12	126	166	-40
2023-2024	0	0	0	148	1	7	11	167	140	27
Average	0	3	-3	106	1	5	11	122	174	-52









MBR0065 Page 2 of 2 8/14/2024 5:25:17PM